Effective February 2017 Supersedes October 2016 SERIES

# Bussmann series 10 x 38 mm Photovoltaic fuse links



# **Product description**

Eaton's Bussmann series 10 x 38 mm photovoltaic fuse links are specifically designed to protect and isolate photovoltaic strings.

These fuse links are capable of interrupting low overcurrents associated with faulted PV string arrays (reverse current, multi-array fault).

## Features

 Compatible with Eaton's Bussmann series modular fuse holders (see data sheet 720147)



## Catalogue symbol

- Cylindrical: PV-(amp rating)A10F
- Bolt fixing: PV-(amp rating)A10-T
- PCB Fixing 1 pin: PV-(amp rating)A10-1P
- PCB Fixing 2 pin: PV-(amp rating)A10-2P

#### Fuse link size

10 x 38 mm

#### **Technical data**

- Rated voltage: 1000 V d.c.
- Rated current: 1 to 20 A see tables below
- Class of operation: gPV
- Breaking capacity:
  - 50 kA (1 to 20 A)
  - 20 kA (25 A only)
- Minimum interrupting rating:
  - 1.3 x  $\rm I_n$  for 1-15 A
  - 1.5 x I<sub>n</sub> for 20 A
  - 2 x I<sub>n</sub> for 25 A
- PV fuse coordination with thin film cells and 4, 5" and 6" crystalline silicon cells
- Time constant: 1-3 ms

#### Standards/Approvals

- IEC® 60269-6 (gPV)
- UL<sup>®</sup> Listed to 248-19 (File number E335324)
- CCC<sup>®</sup> (1 to 20 A)
- CSA® File 53787, Class 1422-30 (1 to 15 A), 20 and 25 A pending
- RoHS compliant

## Packaging

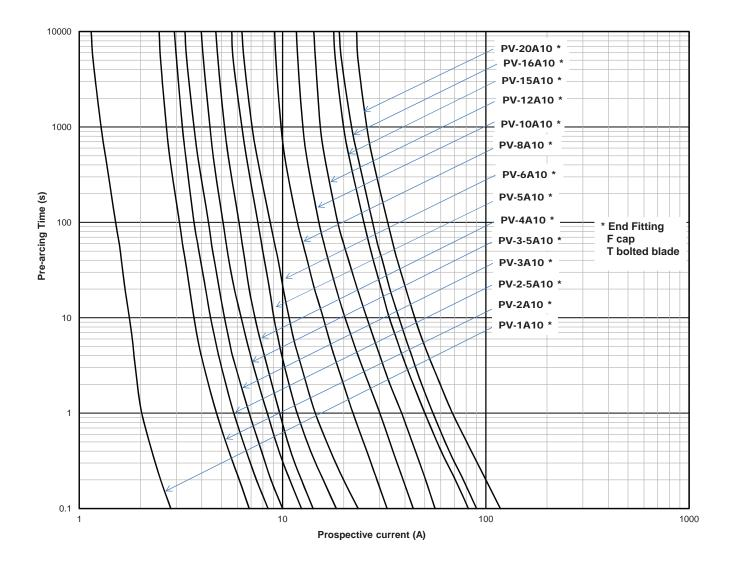
• MOQ: 10

#### Table 1. Technical data

Cylindrical catalogue number	Bolt fixing catalogue number	PCB fixing catalogue number (1 Pin)	PCB fixing catalogue number (2 Pin)	Rated current (A)	Rated voltage (V d.c.)	Energy integrals I <sup>2</sup> t (A <sup>2</sup> s)		Watts loss (W)	
						Pre-arcing	Total at 1000 V d.c.	0.8 I <sub>n</sub>	In
PV-1A10F	PV-1A10-T	PV-1A10-1P	PV-1A10-2P	1		0.2	0.4	0.8	1.5
PV-2A10F	PV-2A10-T	PV-2A10-1P	PV-2A10-2P	2		1.2	4	0.6	1
PV-2-5A10F	PV-2-5A10-T	PV-2-5A10F-1P	PV-2-5A10F-2P	2.5		3	9	0.6	1
PV-3A10F	PV-3A10-T	PV-3A10-1P	PV-3A10-2P	3		4	11	0.8	1.3
PV-3-5A10F	PV-3-5A10-T	PV-3-5A10-1P	PV-3-5A10-2P	3.5		6.6	18	0.9	1.4
PV-4A10F	PV-4A10-T	PV-4A10-1P	PV-4A10-2P	4		9.5	26	1	1.5
PV-5A10F	PV-5A10-T	PV-5A10-1P	PV-5A10-2P	5		19	50	1	1.6
PV-6A10F	PV-6A10-T	PV-6A10-1P	PV-6A10-2P	6		30	90	1.1	1.8
PV-8A10F	PV-8A10-T	PV-8A10-1P	PV-8A10-2P	8		3	32	1.2	2.1
PV-10A10F	PV-10A10-T	PV-10A10-1P	PV-10A10-2P	10		7	70	1.2	2.3
PV-12A10F	PV-12A10-T	PV-12A10-1P	PV-12A10-2P	12		12	120	1.5	2.7
PV-15A10F	PV-15A10-T	PV-15A10-1P	PV-15A10-2P	15		15	160	1.7	2.9
PV-16A10F	PV-16A10-T	PV-16A10-1P	PV-16A10-2P	16		19	200	1.8	3
PV-20A10F	PV-20A10-T	PV-20A10-1P	PV-20A10-2P	20		34	350	2.1	3.6
PV10M-25	-	-	-	25		325	1860	1.65	2.91

## Bussmann series 10 x 38 mm Photovoltaic fuse links

#### Time current curve



## Technical Data **720110** Effective February 2017

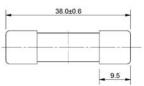
## Bussmann series 10 x 38 mm Photovoltaic fuse links


#### Dimensions - mm





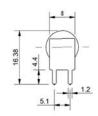






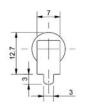


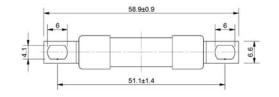
(PV-\*\*A10-2P)





PCB FIXING (PV-\*\*A10-1P)







BOLT FIXING (PV-\*\*A10-T)

**Eaton** EMEA Headquarters Route de la Longeraie 7 1110 Morges, Switzerland

Electrical Sector Eaton Melton Road, Burton-on-the-Wolds LE12 STH, United Kingdom Eaton.eu

© 2017 Eaton All Rights Reserved PDF Only Publication No. 720110 February 2017 Changes to the products, to the information contained in this document, and to prices are reserved; so are errors and omissions. Only order confirmations and technical documentation by Eaton is binding. Photos and pictures also do not warrant a specific layout or functionality. Their use in whatever form is subject to prior approval by Eaton. The same applies to Trademarks (especially Eaton, Moeller, and Cutler-Hamme). The Terms and Conditions of Eaton apply, as referenced on Eaton Internet pages and Eaton order confirmations.

Eaton is a registered trademark.

All other trademarks are property of their respective owners.

